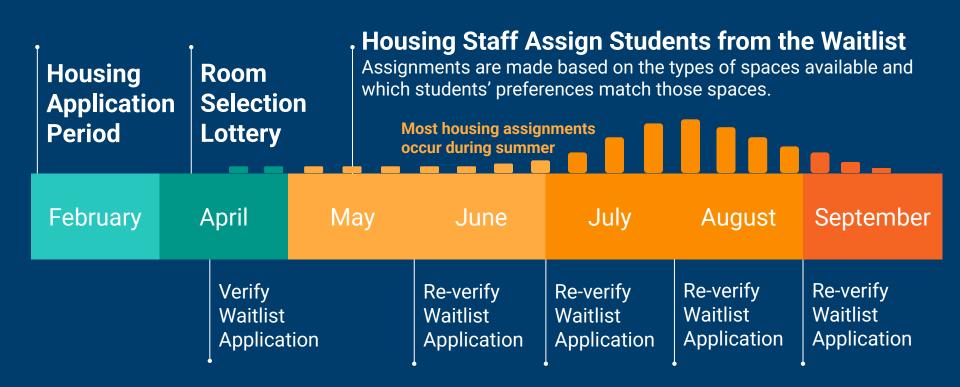


College, Housing and Educational Services

Fall 2025 Continuing Student Housing Process Timeline



Continuing Student Housing Planning Guide



Designed to help you explore your options, answer common questions, and

provide personalized guidance tailored to your specific situation

Scan for Planning Guide ▶



Eligibility

To be eligible for the Room Selection Lottery you must meet both of the following conditions:

- 1. Continuously live in university housing during Winter 2025 and Spring 2025 quarters.*
- 2. Re-apply for Fall 2025 university housing during the February 18–25 housing application period.

^{*}Students currently studying abroad/away or on an approved leave of absence who lived in university housing immediately before their approved leave or study abroad/away program are also eligible if they apply on-time.

If you are not eligible for the lottery:

- You are encouraged to apply and your application will be on the waitlist.
- After completing your housing application, you can add more room options, including those at other communities.
- There are 70+ room options if you consider all room types (triple, quad, double, single, etc.) at all communities (every college, University Town Center, and The Village).
- Maximize your chances of being assigned housing by including all the room types and communities you agree to accept.

Housing Application Period February 18–25

- Apply in the Housing Portal studenthousing.ucsc.edu
- Apply anytime during this 8-day period, as long as you complete your application by February

(11:59 p.m. Pacific Time, deadline strictly enforced)



Housing Application Period February 18–25

On your application...

- Select the one community you wish to apply to.
- Roommate groups: coordinate with friends you hope to live with — you each must apply to the same community.
- Roommate group members are **not** needed for the application in February, but need to be set up in the Housing Portal before the Room Selection Lottery in April.

Housing Application Period February 18–25

The community you apply to affects which room selection pass(es) you will be invited to:

Apply to ↓	1st Pass	2nd Pass*
Your affiliated college	V	V
The Village or University Town Center	V	V
A different college	X	V

^{*}Important: Eligible students who don't select a space during 1st Pass will be invited to 2nd Pass if it is held. 2nd Pass will only take place if spaces remain available for the Room Selection Lottery.

Housing Options

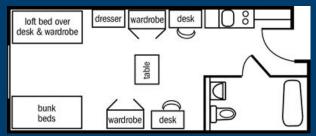
College Housing

More information about housing options at each college is available on the college website or by contacting the Housing Coordinator.

University Town Center

- Located in downtown Santa Cruz near the Metro bus station.
- Double and Triple occupancy studio apartments with private bathrooms and kitchenettes.
- Meal plan is not required.
- Large TV lounge, computer/study area, and laundry room on site.
- Available to students of all college affiliations.
- Learn more: housing.ucsc.edu/utc

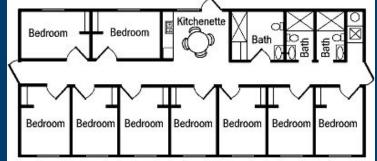




The Village

- Located in UCSC's Lower Quarry on the east side of campus.
- Each building has a combination of 4 single and 5 small double rooms, three bathrooms, and one kitchenette.
- Meal plan is not required.
- Available to students of all college affiliations.
- During the Room Selection Lottery students may participate individually or as a 2-person group to select a room.
- Learn more: housing.ucsc.edu/village






Campuswide Theme Housing

- ABC Themed Housing
- International Living Center (ILC)
- Native American/Indigenous Themed Housing
- Substance Free Recovery Housing
- Trans-Inclusive Housing
- Apply to a residential community: This can be your affiliated college, another college, University Town Center, or The Village.
- Complete the required supplemental theme application included within the housing application.
- Students accepted into one of these theme options will be assigned housing before the Room Selection Lottery
- If not accepted into a theme option, eligible students can still participate in the Room Selection Lottery

ABC Themed Housing

- Located at Cowell College, Stevenson College, Oakes College, Rachel Carson College, College Nine, and John R. Lewis College
- For students whose interests span historical, present-day, and future experiences of predominantly African, Black, and Caribbean peoples
- Available to students of all college affiliations
- Learn more: housing.ucsc.edu/abc-theme



International Living Center

- The International Living Center (ILC) is a thriving community of residents from around the world (approximately 40 different countries).
- Founded on the belief that the best way to foster international understanding, is through working, living, studying, and socializing with people from different backgrounds.
- Located in the College Nine and John R. Lewis College apartments
- Available to students of all college affiliations
- Learn more at: collegenine.ucsc.edu





Native American/Indigenous Themed Housing

Native American/Indigenous Themed
 Housing (NAITH) is a community intended to
 create a supportive, home-away-from-home
 environment for Indigenous students and
 their allies, and to develop future Indigenous
 leaders.



Learn more: housing.ucsc.edu/naith





Substance Free Recovery Housing

 UCSC's Substance Free Recovery Housing offers students in recovery, and 100% committed to living completely substance free, the opportunity to live together in community.

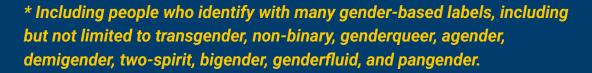


- Located in the Cowell College apartments
- Available to students of all college affiliations
- Learn more: housing.ucsc.edu/substance-free-recovery



Trans-Inclusive Housing

- Intended to create a safer/supportive living space for transgender and non-binary* students, students exploring their gender identities, and their allies
- Located in the Redwood Grove apartments
- Available to students of all college affiliations
- Learn more: housing.ucsc.edu/trans-inclusive









Residence Hall Options

Continuing Student Areas

Residence hall rooms are configured primarily as triples, with a limited number of other room types (singles, doubles, quads, quints, etc.)

Residence Hall Meal Plans

- Students living in residence halls are required to have a meal plan
- If you select or are assigned to a space in a residence hall, a meal plan will be included with your housing contract



Apartment Options

Apartment Configurations

More information about housing options at each college is available on the college website or by contacting the Housing Coordinator.

Room Selection & Assignment

Preassignment March 6-April 2

Before the housing lottery begins, housing staff assign the following students:

- Resident Assistant (RA)/Neighborhood Assistant (NA)
- Students accepted to a campus-wide theme (ABC Themed Housing, ILC, Native American/Indigenous Themed Housing, Substance Free Recovery Housing, Trans-inclusive housing)
- Students with a documented disability-related accommodation for a specific type of housing (must be renewed annually)

Room Selection Lottery April 8-10

The Room Selection Lottery takes
 place in two passes and gives eligible
 students an equal chance to
 participate, and to potentially pick their
 housing for next year.



• Randomly generated start times are emailed to all eligible students in advance of each pass.

Room Selection Lottery April 8-10



- Roommate groups who can completely fill an apartment or residence hall room will have the earliest opportunity to select a space.
- The process also gives precedence to students who apply to live at their affiliated college.

Room Selection Lottery April 8-10

- The housing lottery is based on space availability at the time a student logs in, with fewer options as other students complete their selections. Unfortunately, space availability is not certain.
- To maximize your chances, participate in 1st
 Pass, either individually or as part of a group.

Room Selection Lottery 1st Pass: Community Pass

April 8 (lottery times emailed April 3)

Who can participate?

- Students who applied to live at their affiliated college,
 University Town Center, or The Village.
- Only students who are college affiliates receive lottery times, but affiliates can form groups with non-affiliates who applied to the same community.

Room Selection Lottery 1st Pass: Community Pass

What spaces are available?

- Available spaces at the college/community you applied to.
- To select a space during 1st Pass, a student or group must completely fill the available space (e.g., all spaces in a residence hall room or all rooms in an apartment).

Room Selection Lottery

1st Pass: Community Pass

What spaces are available?

- For groups: Housing that exactly matches the size and gender makeup of your roommate group. For example, a 6-person apartment for you and five housemates.
- For individuals: Single residence hall rooms.

Room Selection Lottery

2nd Pass: Campuswide Pass

April 10 (lottery times emailed April 9) - 2nd Pass only occurs if housing remains after 1st Pass

Who can participate?

 Eligible students who have not yet been assigned housing will be issued lottery times for 2nd Pass. Affiliation or where you applied for housing does not matter.

What spaces are available?

 Any remaining housing at any community. If 2nd Pass is held, only a limited number of spaces for individuals or small groups are likely to be available.

Room Selection Lottery Roommate Groups

- Students must first apply for the same community in order to form a group.
- To form a group, or to make changes to your group, access the Roommate Request process in the Housing Portal.



Room Selection Lottery Roommate Groups

- Designate the person in your group with the earliest lottery time as your group leader.
- By joining a roommate group you are authorizing the group leader to select your housing and agreeing to accept that person's decision as final.



Room Selection Lottery Roommate Groups

- Have a plan—and backup plans! Talk to your group ahead of time about what types of rooms each person is willing to accept and who will share a room with whom.
- Some space types are highly sought after, but have limited availability, such as apartments and single rooms. If your preferred space isn't available, move on to your backup plans.

How Gender Affects Room Assignments

- A student's gender designation in the MyUCSC portal plays a role in determining their room and roommate assignment.
- In most cases, students are assigned roommates of the same gender.

MyUCSC Value	Definition	Housing Portal Value	
Female (F)	Female Trans Female Trans Woman	Female	
Male (M)	Male Trans Male Trans Man	Male	
Nonbinary (X)*	Nonbinary Genderqueer Gender NonConforming Different Identity	* In the Housing Portal these values are represented as Nonbinary/Different Identity	
Unspecified (U)*	Unspecified Decline to State Unreported		

How Gender Affects Room Assignments

- Students may view and update their gender information through MyUCSC (my.ucsc.edu). Changes made in MyUCSC are updated in the Housing Portal within 24 hours.
- Important: During room selection, if you have a hold on a space and are having difficulty completing a selection because of a gender designation issue, contact your Housing Coordinator for assistance.
- For more information, visit: housing.ucsc.edu/gender or contact your Housing Coordinator.

After the Lottery: Housing Waitlist

- At the conclusion of the Room Selection Lottery, any student who has not selected a room will have their application placed on the housing waitlist.
- Housing staff work throughout the spring and summer to accommodate as many students as possible.



Housing Waitlist

- Housing Coordinators will first work to assign any waitlisted Resilient Scholars, Regent Scholars, Sabatte Scholars, and students with disability-related accommodations issued by the Disability Resource Center (DRC).
- Additional students will be assigned on a space-available basis.



Waitlist Management

- Your waitlist application represents your interest in being assigned housing, and the more options you include, the more opportunities it gives housing staff to try to find a space for you!
- Update the room preferences in your housing application to include all the room types you agree to accept.



Waitlist Management

- Waitlist applicants are required to periodically re-verify their interest in university housing in order to keep their application active on the housing waitlist.
- When re-verification is due, you will be notified via UCSC email to return to your application in the Housing Portal to affirm your interest.



Waitlist reminders

- Be patient. We cannot predict when or what type of spaces may become available.
- If a space matching one of your room preferences becomes available, you will be assigned to the space. You will not receive notification prior to being assigned, but a confirmation email will be sent to your UCSC email once you've been assigned housing.



Cancellation Policy

studenthousing.ucsc.edu

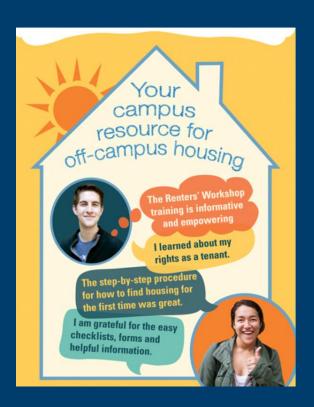
Important!

- It is your responsibility to cancel your application via the Housing Portal if you are no longer interested in university housing.
- Cancel immediately if you find off-campus housing, are accepted into an exchange program, or do not plan to attend UCSC.
- There is **no fee for canceling a waitlist application**.
- There is a fee for canceling an assigned housing space.

Cancellation Date	Cancellation Fee
On or before July 1	\$150.00
July 2 through August 1	\$250.00
August 2 or after	\$350.00

Off-campus Housing Resources

communityrentals.ucsc.edu



Take the Renters Workshop and learn about:

- Maximizing your search
- Preparing an impressive Rental Application Packet
- Tenants' rights and responsibilities
- Security deposit do's and don'ts
- Optimizing your living experience with housemates, landlords, and neighbors

Off-campus Housing Resources

communityrentals.ucsc.edu

Housing Search Timeline and Checklist

- Create a search strategy
- Prepare for your search
- Search for housing
- Do these things before you move in

First steps



Create your search strategy

It's never too early to take these important first steps.

- Take the free, online <u>Renters Workshop</u>, and receive a Certificate of Completion to show landlords you are a knowledgeable prospective tenant.
- ☐ Familiarize yourself with average rental costs and determine your housing budget.
- Consider where in the Santa Cruz area you want to focus your search, and look into transportation to campus.
- Think about who you want to live with, and start networking. You never know who will have information about a place to rent unless you ask!



February - March



Prepare for your search

Very few rental listings will be posted this early, but there's a lot you can do to prepare.

- Create your <u>Rental Application Packet</u>. If you're searching with a housemate group, work on your packet together.
- Submit a <u>Reference Release Form</u>. This quick online step authorizes university housing staff to serve as your rental reference if you have previously lived in campus housing – find the form under "Releases" on the Housing Portal.
- □ Familiarize yourself with Places4Students, UCSC's rental listings partner.

Off-campus Housing Resources

communityrentals.ucsc.edu

Places4Students.com UCSC's free rental listing site



What Can I Do On Places4Students?



Search Rental Listings

- Filter your search by number of bedrooms and type of property.
- Map feature shows distance from campus.
- Set up a Smart Search to find listings that match your preferences and get an email when new listings are posted.



Find Roommates

- Post your own Roommate Profile and describe what you are looking for.
- Browse profiles of other UCSC students looking for housemates.
- Find a roommate or a group to search with



Search for Sublets

- Search spaces available by students, for students, often in a shared living space.
- Need to find housing fast? Search for a short-term sublet available when you need it.
- Have a space available for rent?
 Advertise your sublet to other UCSC students.

Tips for Students Seeking Off-campus Housing

- ☐ Talk to friends about your plans...many students find housing by word of mouth!
- Search listings on the Places4Students.com rental listing site. You can also create a Roommate Profile and begin searching for roommates using the Roommate Finder feature.
- ☐ Additional listings will be added, typically around 30 days before the rental is available for move-in.

Review

Reminder!

Housing Application Period

February 18-25

Apply at studenthousing.ucsc.edu

Questions?

 The <u>Continuing Student Housing web page</u> has more information: <u>housing.ucsc.edu/continuing</u>



The <u>Continuing Student Housing Planning Guide</u> is designed to help you explore your options, answer common questions, and provide personalized guidance tailored to your specific situation.

Scan for Planning Guide



Contact your Housing Coordinator